



Published by South Asian Academic Research Journals A Publication of CDL College of Education, Jagadhri (Affiliated to Kurukshetra University, Kurukshetra, India)

https://saarj.com

## ACADEMICIA: An International Multidisciplinary Research Journal

ISSN: 2249-7137 Vol. 12, Issue 1, January 2022 SJIF 2021 = 7.492

A peer reviewed journal

ACADEMICIA An International Multidis	ciplinary Research	Journal	ISSN (online)	: 2249 –7137	
	Editor-in-Chief : Dr. B.S. Rai				
	Impact Factor	: SJIF 2021 =	7.492		
	Frequency	: Monthly			
	Country	: India			
	Language	English			
	Start Year	: 2011			
Indexed/Abstracted : Scientific Journal Impact Factor (SJIF2020 - 7.13), Google Scholar, CNKI Scholar, EBSCO Discovery, Summon (ProQuest), Primo and Primo Central, I2OR, ESJI, IIJIF, DRJI, Indian Science and ISRA-JIF and Global Impact Factor 2019 - 0.682					
E-mail id:	saarjjournal@gmail.com				
The vision of the journals is to provide an academic platform to scholars all over the world to publish their novel, original, empirical and high quality research work. It propose to encourage research relating to latest trends and					
practices in international business, finance, banking, service marketing, human resource management, corporate governance, social responsibility and emerging paradigms in allied areas of management including social sciences, education and information & technology. It intends to reach the					

researcher's with plethora of knowledge to generate a pool of research content and propose problem solving models to address the current and emerging issues at the national and international level. Further, it aims to share and disseminate the empirical research findings with academia, industry, policy makers, and consultants with an approach to incorporate the research recommendations for the benefit of one and all.

A peer reviewed journal

39.	THE ROLE OF INDEPENDENT WORK IN THE RESEARCH ACTIVITY OF STUDENTS S.M. Kasimov	238-242	10.5958/2249-7137.2022.00023.4
40.	INFLUENCE OF HARMFUL FACTORS OF POULTRY FARMS ON THE STATE OF THE ORAL CAVITY OF WORKERS OF POULTRYFARMS	243-246	10.5958/2249-7137.2022.00026.X
	Ortikov Azim Akhrorovich		
41.	PECULIARITIES OF 20TH CENTURY ENGLISH LITERATURE AND MAIN CHARACTERISTICS	247-250	10.5958/2249-7137.2022.00043.X
	Rayhona Narzikulova		
42.	A COMPARATIVE ANALYSIS OF TRADITIONAL AND CULTURAL PHRASEOLOGICAL UNITS IN ENGLISH AND UZBEK LANGUAGES	251-253	10.5958/2249-7137.2022.00044.1
	Mamedova Farangiz Mirmusoyevna		
43.	EVIDENCE THAT AN INTERVENTION ON ATTITUDINAL PREDICTORS OF INTER-PROFESSIONAL TEAM BUILDING AMONG HEALTHCARE PROFESSIONALS GIVES IMPROVEMENT IN NIGERIA?	254-269	10.5958/2249-7137.2022.00068.4
	Henry Akpojubaro Efegbere, Arthur E. Anyabolu		
44.	ANALYSIS OF TECHNOLOGICAL PERFORMANCE OF TAPPET ARK	270-272	10.5958/2249-7137.2022.00052.0
	M.A.Doniyorova, A.K.Kayumov, B.B.Doniyorov		
45.	OPEN CLASS AS A WAY TO MOTIVATE THE USE OF INTERACTIVE METHODS IN GYNECOLOGY	273-277	10.5958/2249-7137.2022.00051.9
	Urinova Sharofat Akhtamovna		
	MAGNETIC STRUCTURE PARAMETERS		
46.	Fayziev Shakhobiddin Shavkatovich, Saidov Kurbon Sayfulloyevich, Sulaimonov Sherzod Baxshulloevich	278-282	10.5958/2249-7137.2022.00050.7
47.	TELEVISION - AS A FACTOR OF EDUCATION Kholmanova Zulhumor Turdievna, Hamraev Nodir Hasanovich	283-290	10.5958/2249-7137.2022.00058.1
48.	SOCIETY OF THE CONCEPT OF "MODERN PERSON" PHILOSOPHICAL SIGNIFICANCE	291-296	10.5958/2249-7137.2022.00055.6
	Olimova Mukhtasar Rayimovna		
49.	ASSESSMENT OF THE ROLE OF THE LEU28PRO POLYMORPHIC MARKER OF THE APOE GENE IN DIABETIC NEPHROPATHY	297-301	10.5958/2249-7137.2022.00022.2
	Jabbarov O.O, Khujaniyazova N. K		
50.	DEVELOPING THE COMMUNICATIVE COMPETENCE OF FUTURE TEACHERS IS AN EFFECTIVE MEASUREMENT FOR SELF-ORGANIZATION	302-304	10.5958/2249-7137.2022.00039.8
	Ahmedov Akmaljon Yusufovich, Egamberdiyev Oyatulloh Alisher ugli		

### STUDIES OF PHOTOINDUCED CHANGES IN MODULATED MAGNETIC STRUCTURE PARAMETERS

Fayziev Shakhobiddin Shavkatovich\*; Saidov Kurbon Sayfulloyevich\*\*; Sulaimonov Sherzod Baxshulloevich\*\*\*

> \*Candidate of Science of Physics and Mathematics, UZBEKISTAN

\*\*Candidate of Science of Physics and Mathematics, UZBEKISTAN

\*\*\*Department of Physics Master, Bukhara State University, Bukhara, UZBEKISTAN Email id: shakhobiddin\_shavkatovich@umail.uz DOI: 10.5958/2249-7137.2022.00050.7

#### ABSTRACT

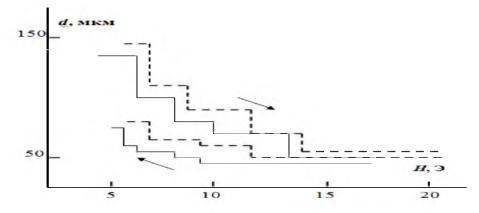
This article is devoted to the study of the dependence of the magnetically linear birefringence in a FeBO3: Mg crystal on the orientation of the antiferromagnetic moment. The emergence of a magnetically modulated structure (MMS) in a crystal doped with an FeBO3 impurity was studied by the magneto-optical method. The studies were carried out in the temperature range  $80 \le T \le 290$ K in a magnetic field  $H \le 50$  Oe with the orientation of the vector H parallel to the (111) plane. Illumination with a light flux and visual observations of the domain structure (DS) and measurements of the Faraday effect were carried out.

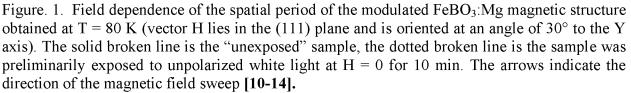
**KEYWORDS:** Domain Structure, Modulated Magnetic Structure, Magnetic Linear Birefringence, Crystal, Domain, Magnetic Moment, Axis Of Magnetization, Illumination, Orientation Of Domains, Anisotropy.

#### INTRODUCTION

In many magnetically ordered crystals, under the action of light, peculiar new magnetic and optical properties appear, which are absent without additional illumination. In a FeBO<sub>3</sub> crystal, Ni ions illuminated with unpolarized white light produce uniaxial magnetic anisotropy. This axis does not coincide with the crystallographic anisotropy axes [1]. In theory, the photoinduced excitation of MMS results from the magnetoacoustic interaction between the complexes formed by the matrix Fe ions and impurity Ni ions, which is insignificant in the absence of illumination, but the moment of exposure of the crystal increases. This, in principle, allows the occurrence of MMS in an FeBO<sub>3</sub> crystal with an impurity without additional illumination, thus the light effect should affect the modulation of the magnetic property of the crystal. [2] Determining such an effect on the MMS parameters would make it possible to analyze the reasons for the appearance of a stable inhomogeneous magnetic state in this crystal. To reveal the effect of additional illumination on the period and stability of FeBO<sub>3</sub>:Mg MMS, photomagnetic studies of the crystal were carried out. The studies were carried out by the magneto-optical method in the frequency range of the optical transparency of the crystal (in the wavelength range of 0.5  $\mu$ m). [3] Temperature range 80 ÷ 290 K in a magnetic field H  $\leq$  50 Oe with the orientation of the vector H

parallel to the (111) plane at small angles of light incidence on the sample plane. The light flux scanning the crystal was passed through a ZS-1 band-pass glass filter and had an intensity of ~  $10^{-5}$  W/sm<sup>2</sup>. It was found that pre-illumination of the sample (at T = 80 K, H = 0) changed the period and conditions for the existence of MMS, which is realized in the crystal when it is magnetized along difficult axes oriented at an angle of  $30^{\circ}$  to the Y axis. With this magnetization geometry, a system of bands appears at H = H<sub>1</sub>  $\approx$  5.5 Oe. The bands exist in a certain T-dependent interval of the magnetizing field  $\Delta$ H and disappear when the field reaches the value H<sub>c</sub>  $\approx$  17 Oe at T = 80 K. up to H<sub>c</sub>  $\approx$  21 Oe, and its period increased compared to the value of d observed on the "unilluminated" sample, while the jumplike nature of the dependences d(H) and d(T) was retained (Figure 1, 2). The change in the parameters of the system of bands that arises at H || X, occurred only when a sample pre-magnetized (in a field H = 5 Oe, H || X) to a singledomain state was subjected to long-term exposure: in this case, an increase (by approximately 10%) in the period d and the interval  $\Delta$ H of fields was also observed the existence of MMS. It turned out that in both cases the exposure. **[4-9]** 





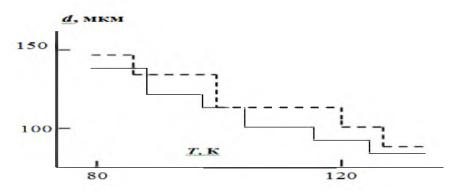


Figure. 2. Temperature dependence of the spatial period of the modulated FeBO<sub>3</sub>:Mg magnetic structure obtained at H = 6.5 Oe (the H vector lies in the (111) plane and is oriented at an angle of 30° to the Y axis). The designations are the same as in Fig. one.

# Sample under white light did not change (within the experimental error $\pm 2$ K) the band disappearance temperature T<sub>c</sub>.

The period of the MMS of the "exposed" (at  $\tau = 10$  min) crystal realized at given H (H<sub>1</sub>  $\leq$  H  $\leq$  $H_c$ ) and T (80  $\leq$  T  $\leq$  130 K) (as well as the value of  $H_c$ ) did not change further under the action of light. After turning off the additional illumination, the values of d and Hc slowly relaxed (at T =80K for~60 min) to their values characteristic of an "unilluminated" crystal (relaxation occurs as a result of two or three abrupt changes in the values of d and H<sub>c</sub>, bringing them closer to to their equilibrium values for the given H and T values). After heating the "illuminated" sample to T > T $T_c$  and its subsequent cooling (in the absence of additional illumination) to T = 80 K, the curves d(H, T) and F(H) coincided within the accuracy of the experiment with the corresponding curves obtained after the first sample cooling.  $T_0$  establish the spectral region of additional illumination, which most effectively affects the magnetic state of FeBO<sub>3</sub>:Mg, experiments were carried out in which the spectral composition of the light incident on the sample was varied: by successively introducing filters with a clear transmission boundary into the additional illumination channel, various parts of the white light spectrum were cut off. As a result, it turned out that infrared radiation with  $\lambda \sim 0.8 \div 0.9 \ \mu m$  has the most noticeable effect on the MMS and magnetic hysteresis loops of the studied crystal. As an illustration of this conclusion, the table shows the values of the fields  $H_c$  obtained from the dependences F(H) of a sample preliminarily kept at T =80 K for  $\tau = 10$  min under a light flux with a different spectral composition (each value of Hc was obtained after heating the "exposed » sample up to  $T > T_c$  and its subsequent exposure at T =80 K, H = 0). Whence it can be seen that light with wavelengths  $0.8 > \lambda > 0.9$  µm has practically no effect on the value of  $H_c$  (for an "unexposed" sample,  $H_c = 1.61$  Oe (see Fig. 1)). [15-23] It is significant that FeBO<sub>3</sub>:Mg illumination at  $T > T_c$  did not change the parameters of the MMS; in addition, in all the experiments performed, no dependence of the photoinduced effects on the polarization of the light flux incident on the crystal was found.

#### REFERENCES

- 1. Fedorov YuM, Leksikov AA, Aksenov AE. Photo-induced optical anisotropy in iron borate. JETF. 1985;89:2099–2112.
- 2. Fayziev ShSh, Saidov KS, Sulaymonov ShB. Magnetic properties of rare earth garnets. Academy. 2021;4(67):4-7
- **3.** Sharipov MZ, Faiziev ShSh. Nizomov ShK. Features of the magneto-optical properties of a single crystal of iron borate. Science, technology and education. 2021;2-2(77):5-9
- **4.** Bakhtiyorovna YN, Shavkatovich FSh. Modulated magnetic structures and models of their theoretical expression. Academicia: an international multidisciplinary research journal. 2021; 1(11):1172-1175
- 5. Fayziev ShSh, Saidov KS. Nizomova ShK. Electronic structure of the main multiplet of the dysprosium ion in orthoaluminate. Academy. 2020;11(62):4-6.
- 6. Fayziev ShSh, Saidov KS, Askarov MA. Dependence of the magnetically modulated structure on the field orientation in the FeBO3:Mg crystal. Bulletin of science and education. 2020;18-2(96):6-9.
- 7. Shavkatovich ShF, Baxtierovna NY. Changes occuring in ferromagnets by adding some mixture. Scientific reports of Bukhara State University. 2020;1(4):8-13.

- 8. Sharipov MZ, Sokolov BYu, Faiziev ShSh, Mirzhonova NN. Effect of rearrangement of the magnetic structure of a FeBO3: Mg crystal on its magneto-optical anisotropy. Science, technology and education. 2015;4(10):15-18.
- **9.** Fayziev ShSh, Juraeva LR. On the magnetic properties of iron borate doped with magnesium. Modern innovations in science and technology. 2014. P. 264-266
- **10.** Dzhuraev DR, Sokolov BYu, Faiziev ShSh. Photoinduced changes in the space-modulated magnetic order of a FeBO3:Mg single crystal. Russian Physics Journal. 2011;3(54):382-385.
- 11. Boidedaev SR, Dzhuraev DR, Sokolov BYu, Faiziev ShSh. Effect of the Transformation of the magnetic structure of a FeBO3:Mg crystal on its magnetooptical anisotropy. Optics and Spectroscopy. 2009;4(107):651-654.
- **12.** Boydedaev SR, Sokolov DY, Dzhuraev D, Fayziev Sh. The 'magnetic ripple' state in weak ferromagnetic FeBO3:Mg. Uzbekiston Fizika Zhurnali. 2009;(5):376-383.
- **13.** Fayziev ShSh. Effect of light on the modulation of the magnetic order of the FeBO3:Mg crystal. Young Science 2017;(28):8-11.
- 14. Dzhuraev DR, Fayziev Sh, Sokolov BYu. 'Magnetic ripple' in rhombohedral FeBO3:Mg crystal. Proceedings of fourth international conference dedicated to the eightieth anniversary of academician M.S. Saidov 'Fundamental and applied problems of physics'. 2010; pp. 342-344.
- **15.** Valiyev UV, Saidov KS, Lukina MM. On the nature of the Faraday effect in rare earth orthoaluminate TbAlO3. Solid state physics. 1999;(11):2047-2052.
- **16.** Boydedaev SR, Sokolov DY, Dzhuraev DR, Fayziev Sh. The 'magnetic ripple' state in weak ferromagnetic FeBO3:Mg. Uzbekiston Fizika Zhurnali. 2009;5:376-383.
- 17. Djuraev DR, Niyazov LN, Saidov KS, Sokolov BYu. Investigation of the spontaneous spinflip phase transition in terbiumyttrium iron-garnet by the magnetooptic method. Ukrainian journal of physics. 2012;(5):531-537.
- **18.** Dzhuraev DR, Mirzhanova N, Niyazov LN, Saidov KS. The superconductivity and nanotechnology. Modern problems of semiconductor physics. 2011, pp. 125-127
- **19.** Dzhuraev DR, Niyazov LN, Saidov KS, Sokolov BYu, Khaydarova L. The spontaneous orientation phase transition in terbium-yttrium ferrite-garnet. Modern problems of semiconductor physics. 2011. pp. 76-78
- **20.** Djuraev DR, Niyazov LN, Saidov KS, Sokolov BYu. Changing the cubic ferrimagnetic domain structure in temperature region of spin flip transition. Uzbekiston Fizika Zhurnali. 2011;(5):359-366.
- **21.** Valiev UV, Gruber JB, Rustamov UR, Saidov KS, Sokolov VYu. A magnetooptical study of the odd crystal field component in a terbium-yttrium aluminum garnet. Technical Physics Letters. 2003;(11):882-885.
- **22.** Valiev UV, Dzhuraev DR, Nekvasil V, Saidov KS. Magnetooptical studies of excited states of rare-earth ions in  $Y_3Al_5O_{12}$ :Tb<sup>3+</sup>. Magnetic and Superconducting Materials: Volume 2. 2000. pp. 1059-1064
- **23.** Fayziev Sh. Investigation of the magnetic structure of FeBO3:Mg. III international scientific conference of young researchers. 2019;(1):105-107